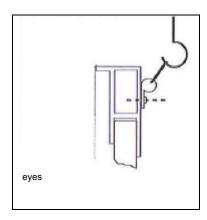
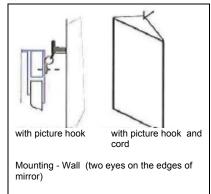
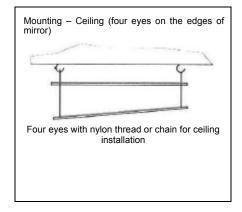
## Installation of Pollopas mirror

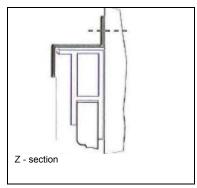
Mounting - Wall

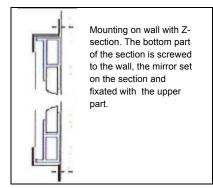
Mounting - Ceiling

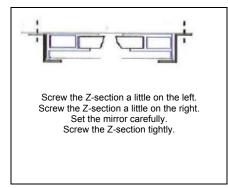


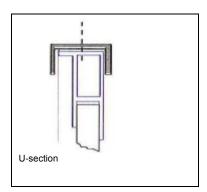


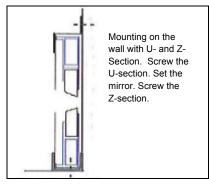


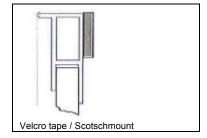












The double-faced adhesive tape first stick to the mirror and then to the wall.

Suitable only for clogged underground.

Suitable for mirrors with Size 1x2m.

## Cleaning:

Blow off dust, then spray Pollopas mirror with Foam Cleaner (lukewarm water with a drop of washing-up liquid may be used instead.) and wipe it dry with Vileda MicroSmart without using pressure.